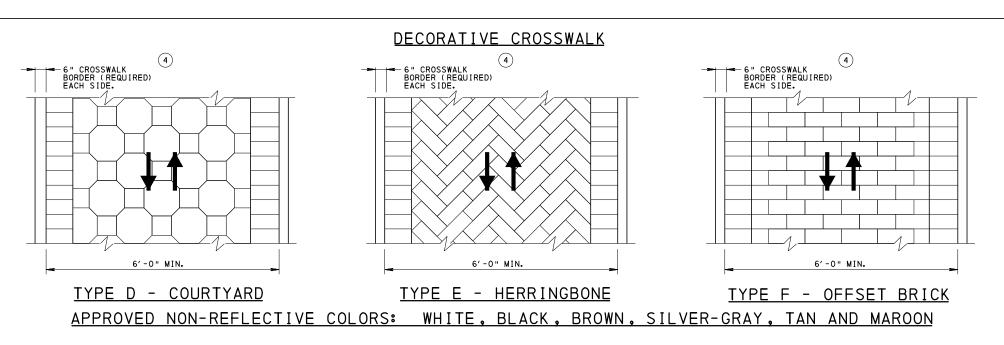


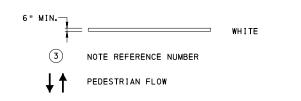
STANDARD CROSSWALK MARKINGS

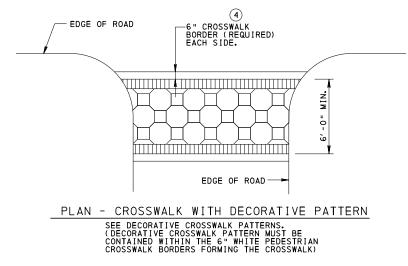


NOTES:

- 1. MAKE THE CROSSWALK LINES SOLID WHITE, NOT LESS THAN 6" WIDE.
- 2. EXTEND THE CROSSWALK ACROSS THE ROADWAY FROM FACE OF CURB TO FACE OF CURB OR EDGE OF SHOULDER AS APPLICABLE.
- 3. THE MINIMUM WIDTH OF CROSSWALKS SHALL BE 6'.
- 4. A WHITE BORDER, 6" WIDE, IS REQUIRED ALONG EACH SIDE OF THE DECORATIVE CROSSWALK, THE BORDERS ARE TO BE PARALLEL USING A PENNDOT APPROVED PAVEMENT MARKING MATERIAL AND EXTENDS FROM FACE OF CURB TO FACE OF CURB OR SHOULDER.

LEGEND





COMMONWEALTH OF PENNSYLVANIA
DEPARTMENT OF TRANSPORTATION
BUREAU OF MAINTENANCE AND OPERATIONS

PAVEMENT MARKINGS

CROSSWALKS

RECOMMENDED JUN. 13, 2013	RECOMMENDED JUN. 13, 2013	SHT. 6 OF 13
CHIEF, TRAFFIC ENGINEERING AND PERMITS SECTION	CHIEF, HIGHWAY SAFETY AND TRAFFIC OPERATIONS DIVISION	TC-8600